

# Building Code Compliance Office

# **Contractor Training**





#### **BCCO Email Addresses**

#### BuildingCode@ocps.net

- General correspondence
- Canceling inspections
- Adding/removing inspection steps
- MyGov Account questions/updates
- Licenses and proof of workers compensation insurance certificate

#### BCCOPlans@ocps.net

- Submitting construction documents (permit number & site name must be referenced)
- Submission for "Items Required"
- Permit scope revision requests

FULL PERMIT NUMBER AND SCHOOL/SITE NAME MUST BE REFERENCED IN EMAIL SUBJECT LINES

#### **BCCO** Website



**BuildingCodeCompliance.ocps.net** 





### BCCO Website



#### **Departments**

> <u>Building Code Compliance</u> <u>Office</u>

Contractors and Vendors

OCPS Schools and Facilities

#### Building Code Compliance Office

6501 Magic Way, Bldg.100C Orlando, FL 32809 407.317.3700

f y

Orange County Public Schools / Departments / Building Code Compliance Office

**The Building Code Compliance Office** is responsible for construction and maintenance permit issuance, plan reviews, and inspections at OCPS.

- All inspection requests must be submitted by 3:00pm the day before the
  inspection is needed. A detailed description of the work to be inspected and
  the date the inspection is being requested for MUST be included in the
  inspection notes.
- Permit number and school/facility name must be referenced in all emails.
   Permit number is issued after the permit application is reviewed and accepted in MvGov
- Use the Training and Event Calendar quick link to view and register for available training sessions.

#### **PERMITTING**

MyGov Registration Request

BCCO Permit Application (Current 7th Edition 2020 FBC)



<u>Media Monitoring - Virtual Building</u> <u>Inspections</u>

#### FORMS:

**Electrical Panel Torque Sheet** 

Survey Form

#### REPORTS:

<u>Approved Plan Review and Passed</u> <u>Inspections</u>

How can we improve inspection results?

Helpful Links
Permitting
Inspections
Information & Forms
Contractors Corner





### **BCCO** Permit Application

#### **Building Code Compliance Office** 6501 Magic Way, Building 100C Orlando, FL 32809 Phone# 407-317-3794 Fax# 407-317-3950 Website-Building Code Compliance Office Email - BuildingCode@ocps.net PERMIT APPLICATION Code Date: 7th Edition 2020 FBC (To be entered by BCCO) Master Permit# \_\_\_\_\_ Application Date\_\_ Proposed Occupancy: Educational (E) ☐ Assembly (A) ☐ Business (B) ☐ Educational (E) ☐ Storage (S) ☐ Utility (U) Permit Type: □Building □Plumbing □Mechanical □Electrical □Site □Portable □Canopy □Demo □Irrigation □Roofing □Sign □Gas □Fence □Low Voltage □Playground □Sidewalk Facility Address Facility Owner Orange County Public School Board Contractor Name Contractor Address Fax# Contractor FL State License or Registration Number Expiration Date Architect Name Architect Address

#### ■ I CERTIFY THAT NO WORK/INSTALLATION HAS COMMENCED PRIOR TO THE ISSUANCE OF A PERMIT.

#### CONTRACTOR'S AFFIDAVIT

Options: Removal Threshold Building

Engineer Name Engineer Address

I CERTIFY THAT ALL THE FOREGOING INFORMATION IS ACCURATE AND THAT ALL WORK WILL BE DONE IN COMPILANCE WITH ALL APPLICABLE LAWS AND CODES REGULATING CONSTRUCTION AND ZONING, AND THAT THE STRUCTURE SHALL BE CONSTRUCTED PER HIS STATE OF FLORIDA CODES.

I UNDERSTAND THAT A SEPARATE PERMIT WILL BE REQUIRED FOR ELECTRIC, PLUMBING, MECHANICAL, FIRE SPRINKLER, FIRE ALARM, SIGNS, FENCES, ETC.

		Requir	Required if no Master Permit is listed al		
ONTRACTOR'S SIGNATURE	Date	C	OCPS OWNER AGENT SIGNATURE		
se foregoing instrument was acknowledged before me t y	who is personally known to me	or has SIGNA	TURE	DATE	
otary Public Signature (Stamp Below)	My Commission Expires:	PRINT	NAME	TITLE	
		□ B14		l 🔲 District Capi	

#### Do not write below this line

Building Official	Approval

#### REQUIRED INFORMATION

NOMBER OF	STORIESTOTAL IMPERVIOUS SQUARE FEET
CONSTRUCT	TION TYPE
BRIEF JOB D	DESCRIPTION INCLUDING BUILDING NUMBER(S)
	DOCUMENT CHECKLIST
Permit number	er and school/facility name must be referenced in all emails. Permit number is issued after application is reviewed and accepted in MyC
	Original Permit Application: With notarized Contractor's Signature to be uploaded into MyGov at time of project reque
	Contractor License: Only required if MyGov shows as expired. (Email to BuildingCode@ocps.net)
	Proof of Workers Compensation Ins: Only required if MyGov shows as expired. (Email to BuildingCode@ocps.net)
	Site Plan: Showing entire campus and location of proposed work. (Email to BCCOPlans@ocps.net)
	Safety Plan: Site and Contractor Specific on student and staff occupied sites describing separation
	of construction with students & staff. (Email to BCCOPlans@ocps.net)
	Plans and Specifications:  1. New and Comprehensive Projects (2 COMPLETE SETS signed & sealed) (Shop drawings, submittals and all project construction documents to be submitted through the designer to the OCPS FTP Site)  2. Existing facilities projects shall have the plans and submittals sent electronically to bccoplans@ocps.net
	Energy Calculations: As required, 3 sets signed and sealed by the designer plus one electronic set.
	Threshold Inspection Plan: If Threshold or EHPA Building.
	OCPS Owner Agent Signature and Project Type Check Box: Required for all permit applications that do not reference a Master Permit Number.

\*Orange County Public Schools are exempt from Notice of Commencement for requirement by Florida Statute

NOTE: THIS FORM MAY BE COPIED BUT SHALL NOT BE ALTERED IN ANY WAY.

### Fire Permit Application



		REQUIRED INFORMATION
VALUE OF	WORK \$	TOTAL SQUARE FOOTAGE
NUMBER OF	STORIES	TOTAL IMPERVIOUS SQUARE FEET
CONSTRUCT	TON TYPE	
BRIEF JOB D	DESCRIPTION INCLUDING	BUILDING NUMBER(S)
		DOCUMENT CHECKLIST
Permit numbe	er and school/facility name must	be referenced in all emails. Permit number is issued after application is reviewed and accepted in MyGo
	Original Permit Applica	ntion: To be uploaded to MyGov at time of project request.
	Contractor License: Onl	ly required if MyGov shows as expired. (Email to BuildingCode@ocps.net)
	Proof of Workers Com	pensation Ins: Only required if MyGov shows as expired. (Email to BuildingCode@ocps.net)
	Site Plan: Showing entir	re campus and location of proposed work. (Email to FHS.FTP@ocps.net)
	Safety Plan: Site and C	ontractor Specific on student and staff occupied sites describing separation
	of construction with stude	ents & staff. (Email to FHS.FTP@ocps.net)
	OCPS Owner Agent Sig	mature and Project Type Check Box: Required for all permit applications that do not
	reference a Master Pern	nit Number.
applica	able to this property th	the requirements of this permit, there may be additional restrictions nat may be found in the public records of this county, and there may be from other governmental entities such as water management districts, state agencies, or federal agencies.

NOTE: THIS FORM MAY BE COPIED BUT SHALL NOT BE ALTERED IN ANY WAY.



### MyGov Permit System

- The BCCO uses MyGov online permitting system
- The license holder must submit a "MyGov Registration Request" if not already registered (form available on BCCO website)
- MyGov Website: MyGov.us

Login Here  Contractors, create an account  If you are a contractor, you can easily create an account by clicking the below.	
Username:  If you are a contractor, you can easily create an account by clicking the below.	
Username:  If you are a contractor, you can easily create an account by clicking the below.	
Username:  If you are a contractor, you can easily create an account by clicking the below.	
Username:  If you are a contractor, you can easily create an account by clicking the below.	
below.	
	link
Password: Create an account	
Forgot password? Login	



#### Work With No Permit

105.1 Required.


Any owner or owner's authorized agent who intends to construct, enlarge, alter, repair, move, demolish or change the occupancy of a building or structure, or to erect, install, enlarge, alter, repair, remove, convert or replace any impact-resistant coverings, electrical, gas, mechanical or plumbing system, the installation of which is regulated by this code, or to cause any such work to be performed, shall first make application to the building official and obtain the required permit.



#### **Construction Trailers**

- Permits are not required for the installation of construction trailers or cargo containers used as construction offices
- Permits are required for the connection of utilities to these trailers (including generators)





### Safety Plan

- The master permit holder's safety plan covers all subcontractors on the jobsite
- Safety Plan shall be per FBC 453.6.1



#### Re-Review Fees

# Re-review fees applied at 2<sup>nd</sup> re-review (Based on value of work)

<b>*</b> \$0 - \$25,000	\$32.00
\$ \$25,001 - \$50,000	\$54.00
\$ \$50,001 - \$100,000	\$106.00
\$\$100,001 - \$500,000	\$212.00
\$ \$500,001 - \$1,000,000	\$318.00

**\* \$1,000,000 - \$2,000,000** 

\* Over \$2,000,000 - \$424 + \$11.00 per each additional \$100,000

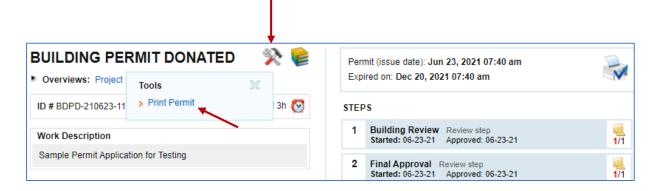
\$424.00





### **Printing Permits**

Once all plan reviews are complete and the permit is issued, it may be printed using the "Tools" icon in MyGov.







### Permits Expiration

**FBC 105.4.1 – Every** permit issued shall become invalid unless the work authorized by such permit is commenced within 6 months after its issuance, or if the work authorized by such permit is suspended or abandoned for a permit of 6 months after the time the work is commenced.



### Inspections: Be Prepared



- All <u>approved</u> construction documents must be on site for all inspections
- Any deviations from the original approved documents must have a BCCO approval stamp <u>prior</u> to inspection





### Inspections: Requests

- All requests and notes must be submitted via MyGov no later than 3:00 pm the day prior to the date you are requesting the inspection for
- The note shall indicate the date that you want the inspection performed and specific details for what is to be inspected (including bldg. and room numbers, etc.)
- If concrete is to be placed be sure to request your inspection well in advance (we can not guarantee inspections on the same day prior to concrete arrival)

#### Inspections: ETA

- The BCCO does not accommodate specific times for inspections, nor am or pm
- You may request an ETA, by specifically including "Please call with an ETA" in your note
- You must include a valid name and phone number\*
- Early morning on the day of inspection, an inspector will call the number listed to advise the their 2 hour window for your inspection; you <u>must</u> answer or we will be forced to cancel your inspection



<sup>\*</sup> WE RECOMMEND MORE THAN ONE CONTACT

### Inspections: Partials

- If you request an inspection for a portion of the scope of work and will need additional inspections of its kind, the note should state "partial inspection"
- If the inspection passes, it will be resulted as a "Partial Pass". This will leave the inspection open for additional requests.
- When the last inspection of its kind is requested, the note should state "final inspection of this kind" or "final inspection for this step".
- If a step is open and you believe all work has been inspected, you can request the inspection and add the statement "I (enter license holders name) attest to: All associated work with this step has been completed, inspected, and passed. Please close step." We will review the request and the step will be closed unless we feel additional inspections are required.



#### Inspections: Electrical Pre-Power

- Electrical pre-power inspections are only required when the utility provider must energize a system.
- When the electrical pre-power inspection is requested, a *Request* for Electrical Power form must also be uploaded in the request. A torque inspection must also be requested.
- The *Electrical Request for Power* form must also be emailed to the BCCO.
- Once all inspections have passed the BCCO will issue a *Power Release Authorization* to the utility provider.



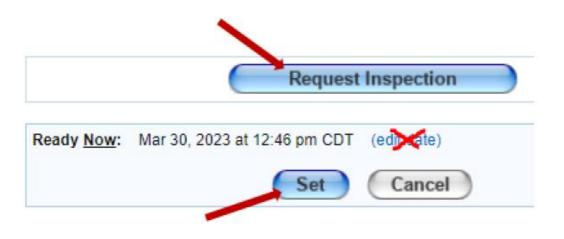


### Inspections: MyGov

After adding your note, click "Request Inspection" then click "Set".

DO NOT change "Ready Now" date.





(SEE DEMONSTRATION)




### Inspections: Additions

- If you would like to add more to an inspection or add another inspection type on the day of your inspection, you must ask the inspector when they arrive on site
- If the inspector's schedule allow THIS TIME iney agree to the addition, you will pable AT THIS TIME iney agree to a different type ACCEPTABLE AT THE ACCEPTABLE AT THE NEW NOTE (request if a different type ACCEPTABLE AT THIS TIME iney agree to the additional details
- After adding the note in MyGov, email our office to inform us of the additional inspection (provide the permit number, school/site name, and added inspection details)



#### Inspections: Cancelations

- To cancel an inspection you must request the cancelation via e-mail to BuildingCode@ocps.net
- You may request a cancelation of all or a portion of the requested inspection
- ALL requests for cancelations must be received <u>prior</u> to the inspector arriving on site, no exceptions.



### Inspections: Failures

- Failed inspections are subject to a fee
- A re-inspection of failed work cannot be requested until the reinspection fee is paid
- Fees are payable by credit card via MyGov



#### Inspections: Fees

• 1st re-inspection: \$50.00

• 2nd re-inspection: \$150.00

• 3rd or more re-inspection: \$300.00

The fees for the 2nd and 3rd reinspections is for a single inspection that fails again for the 2nd or 3rd time.





### Permit: Completion


Once all inspections receive a "Full Pass" you will be able to request either a "Certificate Of Construction Completion" or "Certificate of Occupancy"


- Certificate of Construction Completion:
   Must be requested via "Certificate of Construction Completion" step in MyGov. Our office will process the request and email the COCC to the email address on file
- Certificate of Occupancy:

"Request for Certificate of Full (CO) Form" (available on the BCCO website) must be filled out. The completed form and all supporting documentation must be uploaded to the "Certificate of Occupancy" step in MyGov when requested. The completed form and all supporting documentation must also be emailed to the BCCO office. Our office will process the request and upload the CO to the MyGov step so it may be downloaded by the permit holder

#### New Florida Codes

- 2023 Florida Building Code; 8th Edition
- 2023 Florida Fire Prevention Code
- Available for purchase at shop.iccsafe.org









#### **BCCO** Guidelines

Architects, CMs, PMs: Please take immediate note of the below guidelines recently issued by the BCCO.

- Moving forward, BCCO has indicated TCOs will be issued for extenuating circumstances only.
- ✓ Likewise, at Substantial Completion, the District's expectation will be that CM has completed all contract SOW and Full CO has been issued.
- ✓ However, under extenuating circumstances, when TCOs are necessitated and issued, the open permits shall be used to complete <u>only</u> the conditions listed on the TCO.
- ✓ After occupancy is granted, if additional SOW is added (above and beyond conditions of TCO), new permits will be required. New permits shall not reference the original master permit.
- ✓ The practice of AEs adding SOW (after occupancy) via Bulletins, PRs, or ASIs (which reference the previous project documents) will no longer be allowed.
- ✓ For new permits (after occupancy), stand-alone design documents must be produced.
  - Any and all documents produced by a registered design professional must be standalone, signed and sealed documents, not referencing the previous project documents.
  - o If there is no indication the documents were produced by a registered design professional (i.e., no title block), signed and sealed documents will not be required; however, BCCO is not endorsing the practice of PMs or contractors extracting excerpts from original contract documents for the use of pulling new permits for additional SOW post-occupancy.
  - New permits must include:
    - Site plan (this can be google map or aerial with arrow indicating location of work limits)
    - Details of work
    - Points of connection
    - Product data submittals for equipment



# 407-317-3700 BuildingCode@ocps.net BuildingCodeCompliance.ocps.net

